

QR1-D2048x1088-384-G2

The Quad Rate camera series QR1-D2048x1088(I/C)-G2 is based on the CMOSIS CMV2000 CMOS image sensor

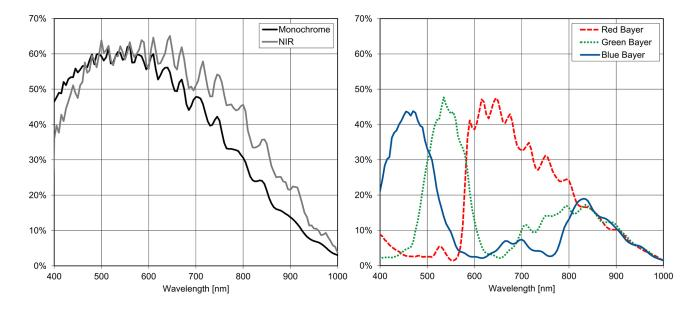
Features

- Quad Rate Technology
- CMOSIS CMV2000 CMOS image sensor
- 2040 x 1088 pixel resolution
- Good NIR spectral response
- Suitable for standard and low light applications
- Up to 169fps @ full resolution

- Global shutter
- Available in monochrome, NIR and color
- Extended sensor and camera features
- Boardlevel and OEM solution available
- GigEVision interface







Quantum Efficiency Image Sensor

Image Sensor Specifications

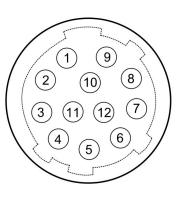
Manufacturer / Type	CMOSIS / CMV2	000
Technology	CMOS	
Optical format	2/3"	
Optical diagonal	12.76mm	
Resolution	2040 x 1088	
Pixel size	5.5µm x 5.5µm	
Active optical area	11.26mm x 5.98n	nm
Dark current	125e ⁻ /s	
Read out noise	13e⁻	
Full well capacity / SNR	11ke ⁻ / 105: 1	
Spectral range	Monochrome:	< 350 to 950nm (to 10% of peak responsivity)
	NIR:	< 350 to 1000nm (to 10% of peak responsivity)
	Color:	< 380 to 670nm (to 10% of peak responsivity)
Responsivity	Monochrome:	1100 x 10 ³ DN / (J/m ²) @ 520nm / 8bit
	NIR:	900 x 103 DN / (J/m2) @ 850nm / 8bit
	Color:	857 x 103 DN / (J/m²) @ 540nm / 8bit
Quantum Efficiency	Monochrome:	> 60%
	NIR:	> 60%
	Color:	> 45%
Optical fill factor	42% without micro lenses	
Dynamic range	60dB	
Characteristic curve	Linear, Piecewise linear	
Shutter mode	Global shutter	

Camera Specifications

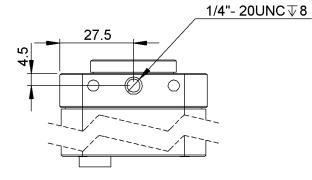
Interface	GigE
Frame rate	169fps
Pixel clock	64MHz
Camera taps	2
Greyscale resolution	8Bit
Fixed pattern noise (FPN)	< 1DN RMS @ 8Bit
Exposure time range	13µs - 349ms
Analog gain	yes
Digital gain	0.1 to 15.99 (FineGain)
Trigger Modes	Free running (non triggered), external Trigger, SWTrigger, AB-Trigger
Features	Quad Rate technology, Configurable region of interest (ROI), Up to 8 regions of interest (MROI), Binning in x- and y-direction, Decimation in y-direction, 2 look-up tables (12-to-8Bit) on user-defined image region (Region-LUT), Constant frame rate independent of exposure time, Crosshairs overlay on the image, Temperature monitoring of camera, Camera informations readable over SDK, Ultra low trigger delay and low trigger jitter, Extended trigger input and strobe output functionality
Operation temperature / moisture	0° C + 50° C / 20° 80%
Storage temperature / moisture	-25°C 60°C / 20% 95%
Power supply	+12VDC (-10%) +24VDC (+10%)
Power consumption	< 5.8W
Lens mount	C-Mount (CS-Mount optional)
I/O Inputs	2x Opto-isolated 2x RS-422 Opto-isolated
I/O Outputs	2x Opto-isolated
Dimensions	55 x 55 x 52mm ³
Mass	265g
Connector I/O (Power)	Hirose 12-pole (mating plug HR10A-10P-12S)
Connector Interface	RJ-45
Conformity	CE / RoHS / WEEE
IP Code	IP40

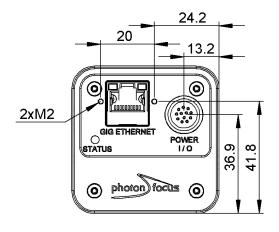
Connectors

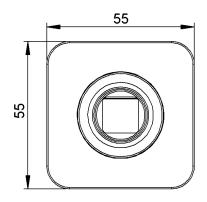
Dia	LO T		D
Pin	I/O Type	Name	Description
1	PWR	CAMERA_GND	Camera GND 0V
2	PWR	CAMERA_PWR	Camera Power 12V 24V
3	0	ISO_OUT0	Default Strobe out, internally Pulled up to ISO_PWR with 4k7 Resistor
4	1	ISO_INC0_N	INC0 differential input (G2: RS-422, H2: HTL), negative polarity
5	1	ISO_INC0_P	INC0 differential input (G2: RS-422, H2: HTL), positive polarity
6	PWR	ISO_PWR	Power supply 5V 24V for output signals
7	1	ISO_IN0	IN0 input signal
8	0	ISO_OUT1 (MISC)	Q1 output from PLC, no Pull up to ISO_PWR; can be used as additional output (by adding Pull up) or as controllable switch (max. 100mA, no capacitive or inductive load)
9	1	ISO_IN1(Trigger IN)	Default Trigger IN
10	1	ISO_INC1_N	INC1 differential input (G2: RS-422, H2: HTL), negative polarity
11	1	ISO_INC1_P	INC1 differential input (G2: RS-422, H2: HTL), positive polarity
12	PWR	ISO_GND	I/O GND 0V

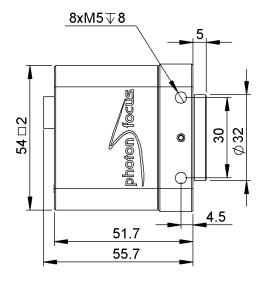


Dimensions









Explanation

DN	DigitalNumber (equals to LSB)
e	Electrons

Order Information

QR1-D2048x1088-384-G2-8	BW model
QR1-D2048x1088I-384-G2-8	NIR model
QR1-D2048x1088C-384-G2-8	Color model

Compatibility







Photonfocus AG Bahnhofplatz 10 CH-8853 Lachen SZ Switzerland

Phone: +41 55 451 00 00 www.photonfocus.com info@photonfocus.com