



MESA-SO

X-ray Fluorescence Analyzer

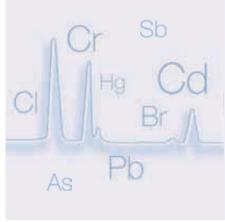












Your new business partner for RoHS, Halogen free, ELV applications



Touchana

HORIBA has been selling our XGT-WR series of EDXRF analyzers worldwide for many years to provide screening measurements of samples containing hazardous elements such as Pb, Cd, Cr, Hg, Br for RoHS, ELV, and Cl for halogen-free applications.

XGT systems are used daily throughout the world.

HORIBA has now developed the MESA-50 EDXRF analyzer, based on our vast experience with customer requirements and knowledge. MESA-50 provides user friendly operation and excellent performance. MESA-50 includes three analysis diameters, suitable for every sample, from thin cables and electronic parts to bulk samples.

The unique combination of SDD (Silicon Drift Detector) and DPP (Digital Pulse Processor) changes the landscape of EDXRF analysis. HORIBA's MESA-50 supports ecological procurement; it contributes not only to EU RoHS and ELV compliance testing, but also regulatory work for many other countries.



Outstanding 5S Technology



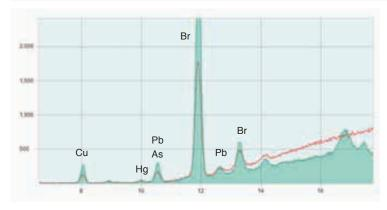
- speedy
- SDD (Silicon Drift Detector) drastically reduces measurement times, and provides increased sensitivity, for true high throughput analysis.
- 2. Small
- Portable, small footprint and light weight
- Internal battery power supply
- 3. Simple
- Reduces routine maintenance work (LN2 free operation)
- No need for vacuum pumps
- Intuitive simple measurement process for all material types
- 4. Smart
- Automatic measurement termination
- English/Japanese/Chinese user interfaces

5. Safe

• No worry about X-ray leakage

FCC: MESA-50

MESA-50 optics



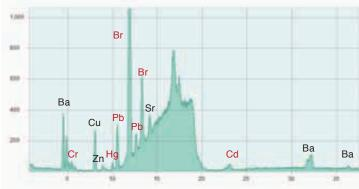
MESA-50 with SDD can:

- 1) Increase spectrum intensity and resolution
- 2) Decrease background

Compact optical design makes MESA-50 a portable instrument. The small X-ray generator with low power consumption permits the battery powered mode.

Green: MESA-50 Φ1.2mm

Better performance with special filters

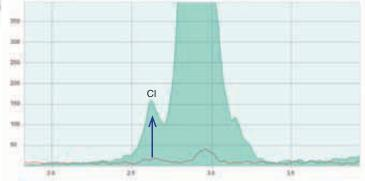


4 filters are included; a unique filter allows seven hazardous elements to be detected simultaneously including Pb, Cd, Hg, Cr, Br, Sb and As.

Green: MESA-50 ϕ 1.2mm

The X-ray tube target material is optimized for high sensitivity CI analysis. The MESA-50 doesn't require a vacuum pump for CI measurement.

Red: Previous model XGT-1700WR ϕ 1.2mm



3 size collimators

φ1.2 mm, 3 mm, 7 mm (Automatic switching)

Operator can select the most suitable collimator size. The precise analysis area is displayed on the optical image. The small 1.2 mm beam means that operators can simply analyze individual cables, without needing to line up multiple cables to cover the X-ray beam area.



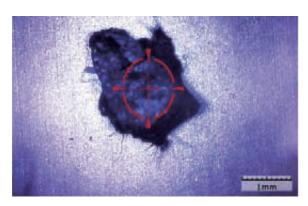


Simple operation, excellent support tools

1. Position the sample

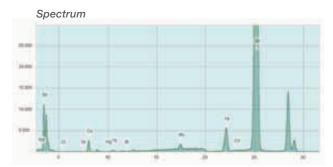
The clear optical image from the CCD camera allows easy positioning of the sample.

The visualized measurement point is shown on the CCD image.



3. Display of spectrum and calculation result

Automatic display of quantitative results (concentration & 3 sigma) after measurement.



Result

- III	Terrete.	Ten tura	-	magazinter.
79	1104.7	57 Sam	Table 1	116
-06	148.0 mm	129.8 sen	100	1110
D	1903 pm	267 Kum	06	199
Hg	41mm	42.2 mm	.06	75%
St.	Hari	143 sen	-06	THE .
Toronto .	Smanner,	Test Torre	Married .	MALL TOPAL
	911111 WA	11075 with		116
30 N		1000		116
	841111 yes	1000		2000
	HILLIAN	1000		100
N N N	20112 WA 2307 WA 1,717 WA	100		100
7 7	1500 AN 1500 AN 1500 AN	11110	8	2000
12.5	100 M	11110		100

2. Click the measurement button

One click starts the measurement for RoHS. Software selects suitable measurement condition and parameter every matrix automatically. Operator does not need to set conditions each time, and no filter switching is necessary, thus minimizing possible operator error.

Customized measurement buttons (recipe) can be created, with original settings.






4. Results & report format

Measurement report can be saved in Excel®, Word, or PDF format. If internal administration values are registered, OK/NG (No

Good)/Border judgments (results vs threshold values) are performed.





Portable! Small size and battery system



Less than One Cubic Foot!

Size: 208(W) x 294(L) x 205(H) mm

Weight: 12 kg

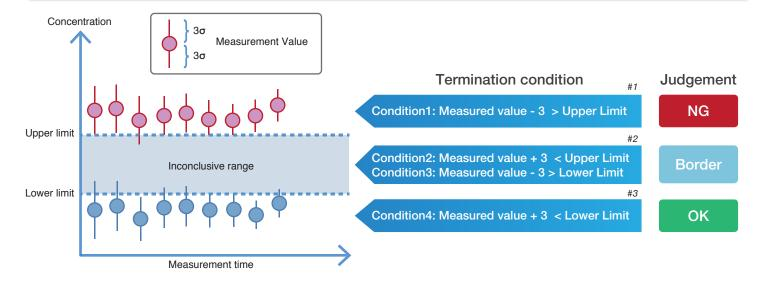
Battery System

MESA-50 has its internal battery, whose life is up to 6 hours.



Option: Lightweight carrying case (Example)

Automatic judgement and measurement termination



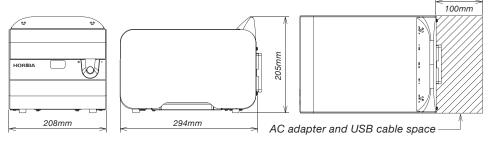
- #1. At the time when at least one of focused element is satisfied with condition1 for two times in a row.
- #2. At the time when at least one of focused element is satisfied with condition2 and all focused elements are satisfied with condition3 for two times in a row.
- #3. At the time when all focused elements are satisfied with condition4 for two times in a row.

■ MESA-50 specification

Basic items	Principle	Energy dispersive X-ray fluorescence spectrometry	
	Target application	RoHS, ELV, Halogen-Free	
	Measurement elements	13AI - 92U	
	Sample types	Solid, Liquid, Powder	
X-ray generator	X-ray tube	Max 50kV, 0.2mA	
	X-ray analysis diameter	1.2mm, 3mm, 7mm (Automatic switching)	
	X-ray primary filter	4 types (Automatic switching)	
Detector	Туре	SDD (Silicon Drift Detector)	
	Signal processor	DPP (Digital Pulse Processor)	
Sample chamber	Atmosphere	Air	
	Sample imaging	CCD camera	
Utility	Operation	PC (Windows®8.1 or later)	
	Power supply	AC adapter (100-240V, 50/60Hz), battery	
Software	Analysis function	Multilayer Film FPM (Optional)	

^{*} Windows and Excel are registered trademarks or trademarks of Microsoft Corporation in the United States and other countries.

Dimensional outline



Installation example



Options & Consumables









Cell window Transmission X-ray film

Cell frame

Cable fixing jig

Disposable cell



POWER

CHARGE

ERROR



Dedicated analyzers for WEEE/RoHS

MESA-50K

X-RAY FLUORESCENCE ANALYZER



Chamber size: $460(W) \times 360(D) \times 150(H) \text{ mm}$

Big Chamber

XGT-5200WR X-RAY ANALYTICAL MICROSCOR



Chamber size: $350(W) \times 400(D) \times 40(H) \text{ mm}$



The HORIBA Group adopts IMS (Integrated Management System) which integrates Quality Management System ISO9001, Environmental Management System ISO14001, and Occupational Health and Safety Management System OHSAS18001. We have now integrated Business Continuity Management System IS022301 in order to provide our products and services in a stable manner, even in emergencies



Please read the operation manual before using this product to assure safe and proper handling of the product.

- •The specifications, appearance or other aspects of products in this catalog are subject to change without notice. •Please contact us with enquiries concerning further details on the products in this catalog.
- ●The color of the actual products may differ from the color pictured in this catalog due to printing limitations.
- •It is strictly forbidden to copy the content of this catalog in part or in full.
- •The screen displays shown on products in this catalog have been inserted into the photographs through compositing.
- •All brand names, product names and service names in this catalog are trademarks or registered trademarks of their respective companies.

http://www.horiba.com e-mail: info@horiba.co.jp

HORIBA, Ltd. **Head Office**

2 Miyanohigashi, Kisshoin, Minami-ku, Kyoto, Japan Phone: 81 (75) 313-8123 Fax: 81 (75) 321-5725

HORIBA (China) Trading Co., Ltd.

Unit D, 1F, Building A, Synnex International Park, 1068 West Tianshan Road, Shanghai, 200335, China Phone: 86 (21) 6289-6060 Fax: 86 (21) 6289-5553

Beijing Branch
12F, Metropolis Tower, No.2, Haidian Dong 3 Street, Beijing, 100080, China

Phone: 86 (10) 8567-9966 Fax: 86 (10) 8567-9066

Guangzhou Branch
Room 1611 / 1612, Goldlion Digital Network Center,

138 Tiyu Road East, Guangzhou, 510620, China Phone: 86 (20) 3878-1883 Fax: 86 (20) 3878-1810

Singapore HORIBA Instruments (Singapore) Pte Ltd.

3 Changi Business Park Vista #01-01 Akzonobel House, Singapore 486051

Phone: 65 (6) 745-8300 Fax: 65 (6) 745-8155

HORIBA Vietnam Co., Ltd. Vietnam

Unit 10, 4 Floor, CMC tower, Duy Tan Street, Dich Vong Hau Ward, Cau Giay District, Hanoi, Vietnam Phone: 84 (4) 3795-8552 Fax: 84 (4) 3795-8553

HORIBA Korea Ltd. Seoul Branch

10, Dogok-Ro, 6-Gil, Gangnam-Gu, Seoul-Si, 06259, Korea Phone: 82 (2) 753-7911 Fax: 82 (2) 756-4972

HORIBA India Private Limited

Head Office 246, Okhla Industrial Estate, Phase 3 New Delhi-110020, India Phone: 91 (11) 4646-5001 Fax: 91 (11) 4646-5010

Bangalore Office Kamadhenu, No.17 / 1-32,Bannerghatta Road, Audugodi, Bangalore-560030, India Phone: 91 (80) 22210071

HORIBA (Thailand) Ltd. Thailand **Head Office**

Nava Combes 393, 395, 397, 399, 401, 403 Latya Road, Somdetchaopraya, Klongsan, Bangkok, 10600, Thailand Phone: 66 (2) 861-5995 Fax: 66 (2) 861-5200

Rast Office 850 / 7 Soi Lat Krabang 30 / 5, Lat Krabang Road, Lat Krabang, Bangkok 10520, Thailand

Phone: 66 (0) 2734-4434 Fax: 66 (0) 2734-4438

PT HORIBA Indonesia

Jl. Jalur Sutera Blok 20A, No.16-17, Kel. Kunciran, Kec. Pinang Tangerang-15144, Indonesia

Phone: 62 (21) 3044-8525 Fax: 62 (21) 3044-8521

HORIBA Instruments Inc.

USA

Head Office

9755 Research Drive, Irvine, CA 92618, U.S.A. Phone: 1 (949) 250-4811 Fax: 1 (949) 250-0924

Edison Office

3880 Park Avenue, Edison, NJ 08820, U.S.A

Brazil

HORIBA Instruments Brasil, Ltda.

Rua:Presbitero Plinio Alves de Souza, 645, Loteamento Polo Multivias Barirro Medeiros-Jundiai Sao Paulo

CEP 13.212-181 Brazil Phone: 55 (11) 2923-5400 Fax: 55 (11) 2923-5490

HORIBA Jobin Yvon SAS

16-18 rue du Canal, 91165, Longjumeau Cedex, France Phone: 33 (1) 64-54-13-00 Fax: 33 (1) 69-09-07-21

HORIBA Jobin Yvon GmbH Germany

Hauptstr. 1* D-82008 Unterhaching, Germany Phone: 49 (89) 46-23-17-0 Fax: 49 (89) 46-23-17-99

HORIBA ITALIA Sri Italy Via Luca Gaurico 209-00143, Roma, Italy

Phone: 39 (6) 51-59-22-1 Fax: 39 (6) 51-96-43-34 HORIBA UK Ltd.

2 Dalston Gardens, Stanmore, Middx HA7 1BQ, Great Britain, UK Phone: 44 (208) 204-8142 Fax: 44 (208) 204-6142

Bulletin:HRE-3935D

Printed in Japan 1512SK33

UK