

LS-2151

HIGH POWER PICOSECOND MODE-LOCKED ND:YAG LASER

LS-2151 is actively mode-locked and Q-switched MOPA Nd:YAG laser that incorporates: all solid state master oscillator (MO); two-pass amplifier(PA); built-in second harmonic generator; remote control from PC software;

Features & Benefits:

Separate MO and PA pump power control in single unit
Water to air heat exchanger without external water cooling
TEM00 master oscillator
Forth and third harmonics generators (optional)



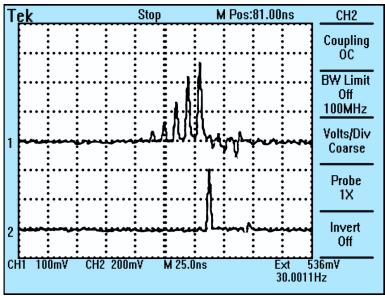
Autocorrelator for laser adjustment and pulse duration monitoring (optional), Built in aiming laser and MO, PA and SH energy monitoring

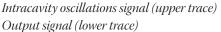
Master oscillator is operating under the comprehensive cavity Q-control providing mode locking at feedback prelase stabilization, Q-switching and selection of the single optical ultrashort pulse from the master oscillator cavity.

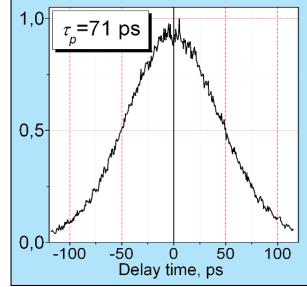
Intracavity oscillations signal (upper trace)

Output signal (lower trace)

Pulse formation at feedback stabilized prelase provides highly reproducible generation of 70 ps pulses.







Example of autocorrelation function



Synchronization to external devices.

Flash lamps triggering and all Q-control events in laser: mode locking rf-pulse, Q-switching and cavity dumping are monitored by Control Unit with multichannel timer phase-locked to the signal of reference oscillator, keeping system time in the cavity roundtrip units. The use of such timer opens new possibilities for the optical pulse synchronization to external devices:

- output TTL sync pulse either forthcoming or delayed relative to in the range $\pm 120\mu s$ with 1 ns resolution and timing jitter less than 200ps;
- laser triggering by external sync pulse with the optical pulse delay is in the range 110-140 μ s at timing jitter ± 10 ns;
- two LS-2151 lasers synchronization with the accuracy about ±15 ps.

Energy monitoring.

LS-2151 has built in photo-detectors monitoring the energies of MO, PA and SH output pulses. Energy values are indicated in laser control window of remote control PC.

Independent discharge circuits for MO and PA flash lamps open the opportunity to adjust the output energy of laser system according to application requirements.

Specification

Parameter		Value
Energy, mJ	1064 nm 532 nm 355 nm 266 nm 213 nm	75 35 15 ¹⁾ 15 ¹⁾ 3 ¹⁾
Pulse duration, ps	FWHM	70-80
Pulse repetion rate, Hz		15
Beam divergence, $\theta_{0,86}$, mrad		0.7
Jitter*, ±ns (RMS)		
Relative to external triggering		±10.0
Relative to service sync pulse		±0.2
Pulse energy Stability (RMS),%	1064 nm 532 nm 355 nm 266 nm	≤ 2.5 ≤ 3.0 ≤ 3.0 $\leq 10 (4.0)^{2}$
Beam diameter, mm		≤9.0
Size L x W x H, mm (Weight, kg)	Laser head Power supply Cooling system Control Unit	650 x 344 x 143 (35.0) 512 x 485 x 177 (23.0) 542 x 485 x 266 (20.0) 512 x 485 x 133 (9.0)
Power requirements		Single Phase, 220±20 V, 50/60 Hz, 1200VA

 $^{^{}m 1)}$ Harmonic generator HG-T, HG-F and HG-Fifth are optional as separate units

²⁾ With autotracker

