### Features:

- Low Cost
- Non Contact Sensing
- Various Sensing Types
- Low Power Consumption
- Shock Resistant

### **Description:**

The PD Series photoelectric sensors offer superior optical performance in a miniature 18 mm package. Designed specifically for a wide variety of applications, including food processing, packaging, and materials handling. Their miniature size makes it easy to design into any system.

The PD Series provides flawless operation in the harshest environments. Rated NEMA 4, 6, and 13, the PD Series keeps working in wet and high-pressure washdown situations even under water. The PD Series is highly immune to extreme shock and vibration, and passes the NEMA ICS 1-109 showering arc test. Even walkie-talkies won't interfere with it's performance.

PD Series sensors are available in 10-30 VDC thrubeam reflex, and proximity configurations. Infrared, visiblebeam, and polarized models are available, as is a complete line of fiber optic cables. Easy alignment is provided by a variable intensity indicator (patents pending) on all models, and by an additional forward-looking alignment indicator on thru-beam models.

The unique "round and square" profile makes installation easy. It can be screwed into standard 18 mm threaded brackets. Bulkhead mounts are mounted flush against any surface. Electrical connections are made via an all purpose cable.

# New From KEP—Sensi Prox...

The PD Series introduces a photoelectric breakthrough: SENSI-PROX. Unlike other proximity sensors whose signal strengths drop off gradually, KEP's SENSI PROX proximity sensor has an extremely sharp cut-off. Because of this, SENSI PROX sensors provide superior background suppression and absolute detection at precise distances.

#### Accessories:

Retroreflectors and mounting brackets are available to complete the installation of your PD Series sensor.

# **Photoelectric Sensors**



Specifications:

**ELECTRICAL** (all models)

Input voltage: 10-30 VDC (above 55°C derate to 24 VDC

Power dissipation: 1W max

Response time:

Dark-to-light: 1 mS max Light-to-dark: 1 mS max

Sensitivity adjustment: 20:1 ratio

Power on delay: <300 mS Output type and rating: Source and sink transistors: Sourcing: 100 mA max

Sinking: 250 mA max (above 55°C, derate sinking output to 120 mA max at 70°C) Off-state voltage: 30 VDC max

Off-state leakage: 10 µA max

Light/Dark Operation: When the Lt/Dk control is in the Lt position (fully clockwise) the outputs turn on when the beam is complete. When in the Dk position, the outputs turn on when the beam is broken.

Alignment Indicator: LED intensity varies with signal strength to aid alignment. LED status:

OFF: power is off

DIM: power is on, but beam is broken

BRIGHT: power is on, and beam is complete (unbroken). Intensity varies with signal strength.

#### Mechanical/Environmental:

Operating temperature:  $-20^{\circ}$ C to  $+70^{\circ}$ C ( $-4^{\circ}$ F to  $+158^{\circ}$ F) Storage temperature: -20°C to +70°C (-4°F to +158°F)

Humidity: 95% RH, noncondensing Case material: Rigid Polyurethane Lens material: Polycarbonate

Vibration: 30g or 0.06 in displacement, whichever is less,

from 50 Hz to 2 kHz

Shock: 100g for 3 ms 1/2 sine wave pulse

**Ratings:** NEMA 4, 6, 13

**Mounting:** Side or 18 mm thru-hole (see dimensions).

Cable Length: 6 feet

Side mounting: Use #4 screws to attach the sensor to a wall or mounting bracket. Thru-hole mounting: The sensor can be mounted through an 18 mm (0.71 in) diameter hole using

nuts included with the sensor.

NOTE: All sensors UL and CSA approved.



# WIDE-ANGLE THRU-BEAM **PDS 25** — 10-30 VDC source **PDD 25** — 10-30 VDC

detector

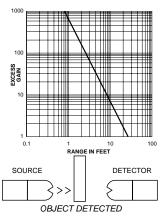
Maximum range: 25 ft. Effective beam: 0.25 in

diameter

Field of view: 40 in. at 100 in. Sunlight immunity: 10,000

footcandles





# VISIBLE-BEAM SENSI PROX (Diffused) **PROXIMITY**

**PDP02** — 10-30 VDC

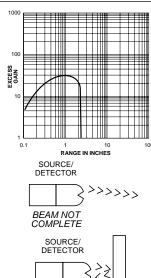
This sensor has a precise gain cut-off (from an excess gain of 20 to 1 in 150-thousandths of an inch) which makes it ideal for applications in which background suppression is necessary. This sensor also emits a visible beam of light for easy alignment.

Maximum range: 2.25 in. Optimum range: 0 to 2.25 in. **Detection spot diameter: 0.1** 

in. at 2 in.

Sunlight immunity: 10,000

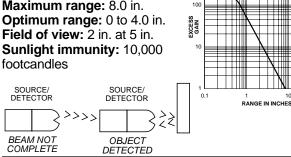
footcandles



OBJECT DETECTED

# SHORT-RANGE PROXIMITY (Diffused)

**PDP08** — 10-30 VDC Maximum range: 8.0 in.

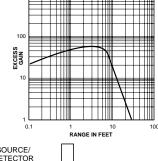


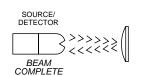
# **VISIBLE-BEAM REFLEX** PDR25 Series — 10-30 VDC

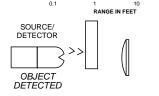
This sensor emits a visible beam of light for easy align-

ment.

Maximum range: 25 ft. Optimum range: 0 to 15 ft. Field of view: 2 in. at 100 in. Sunlight immunity: 10,000 footcandles





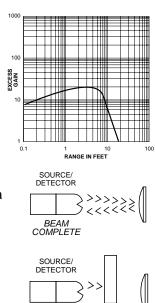


# **POLARIZED VISIBLE-BEAM REFLEX** PDR15 Series — 10-30 VDC

The polarized reflex sensor responds only to light reflected from a hard surface retroreflector as T3.0 or T.5. It does not respond to most reflective tapes nor shiny objects. This feature is important in applications where shiny objects such as cans or bottles are to be detected. This sensor also emits a visible beam of light for easy alignment.

Maximum range: 15 ft. Optimum range: 0 to 10 ft. Field of view: 1 in. at 50 in. Sunlight immunity: 10,000

footcandles



OBJECT DETECTED

# FIBER OPTIC SENSOR

PDF Series — 10-30 VDC Special purpose sensor for use with the plastic fiber optic cable family. Fiber optic cables plug into sockets on the front of the sensor. Sensor operates in thru-beam or proximity mode depending on the fiber optic cable selected.

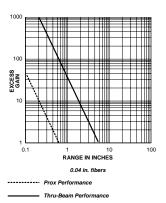
# Maximum range:

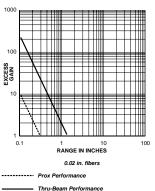
0.65 in. for 0.04 in. fiber optic cables in proximity mode. 6 in. for 0.04 in. fiber optic cables in thru-beam mode. 0.3 in. for 0.02 in. fiber optic cables in proximity mode. 1.5 in. for 0.02 in. fiber optic cables in thru-beam mode.

Field of view: Depends on fiber optic cable selected

Sunlight immunity: 10,000

footcandles







# HOW TO PICK THE RIGHT SENSOR

1) Most applications can be satisfied with a reflex unit, one that sends out a light signal to bounce off a reflector back to the source. This unit is ideal for sensing ranges from 1" to 15 ft. Use P/N PDR Series and order a PDA T.5 or PDA T3.0 reflector.

#### **BOX COUNTING**

MODEL # DESCRIPTION
PDR25 Reflex Sensor
PDA3.0 Retroreflector

A single reflex control detects boxes anywhere on a four foot wide conveyer. Interfacing the control with a KEP counter provides totals.

2) If you have shiny objects to be detected like metal cans or covered in shiny shrink wrap that might accidentally act as a refl and trip the sensor, use the Polarized reflex unit. It works best to 10 feet. Use a PDR15 and a hard surface target reflector.

# BATCH COUNTING AND DIVERTING

MODEL# DESCRIPTION

PDR15 Polarized Reflex Sensor PDAT3.0 Retroreflector

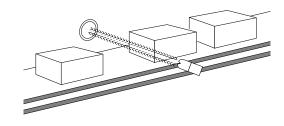
- 3) If you can look directly at the object to be sensed and there are no objects to false trigger the unit, you only need to look 4 inches or less to see the object. Use PDP08.
- **4)** If you want to look out only 2 inches and ignore objects very close to that range, we have a special product with total background suppression. Use PDP02.

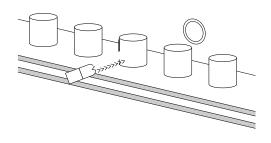
# FILTER PAPER LENGTH CONTROL

MODEL#
PDP02

DESCRIPTION
Sensi Prox

A fixed-focus proximity control with the standard output interfaces with a KEP Counter to measure a specific length of corrugated automotive filter

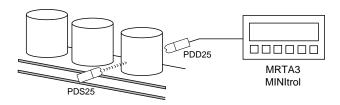




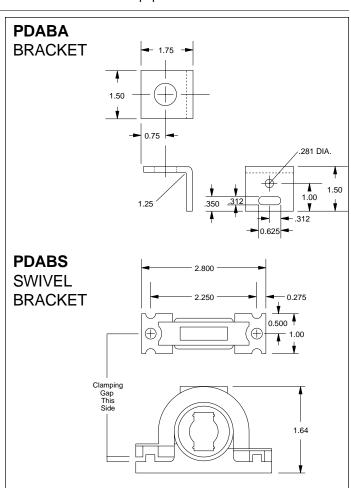


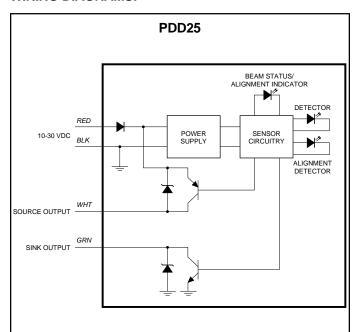
paper. The control detects the presence or absence of a corrugation. When a predetermined number of corrugations has been detected, the Keptrol or Intellect counter closes a relay, which directs a shear to cut the paper.

**5)** If you have to look very far or if you are looking thru a very smokey or dirty area, thru beam sensors are the most powerful type of photo-electrics because the light only travels one way. It leaves the source and is received at the detector. Of course, you will have to buy and wire two separate units for a thru beam application. Use PDS25 and PDD 25.

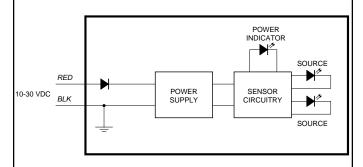


**6)** Now if you really have some special requirements — small space, high temperature, intrinsic safety needs or very small object detection, use our Fiber Optic Unit. Use P/N PDF00 with appropriate fibers ordered separately.

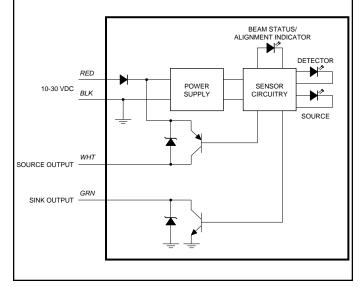


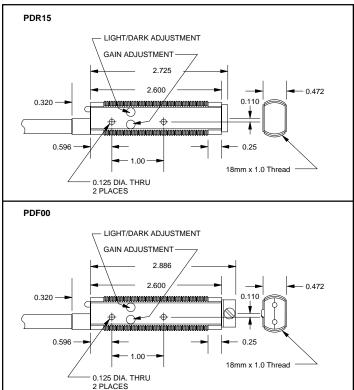


# PDS25



# **PDP02, PDP08, PDR15 PDR25, PDS00**





# **How To Order:**

	5
25	
25	
02	
08	
25	
15	
00	
	25 02 08 25 15

**Maximum Range** 

0X = (in inches)

XX = (in feet)

#### ACCESSORIES:



F1 = Fiber Bifurcated Reflex

78" long - cut to desired length

F2 = Fiber Thru-beam (set of 2)

78" long - cut to desired length

T3.0 = Target - round reflector 3" dia. (2 per package)

T.5 = Target - round reflector 0.5" dia. (2 per package)

TX X = Target Tape - 2" (specify length \_ \_)

BS = Bracket - swival

BA = Bracket -  $90^{\circ}$  angle (2 per package)