CHEETAH

RUGGEDIZED CAMERA SERIES

C4181 CMOS 16 MP

GigE Vision®



Imperx: C4181

The C4181 features the ON Semiconductor Python NOIP1xx016KA CMOS image sensor with a native resolution of 4096 x 4096 in a APS-H optical format. The GenICam™ compliant camera delivers up to 6.2 frames per second in global shutter mode using the GigE Vision interface. CMOS technology eliminates smear columns from areas of ultra-bright intensity and specular reflections in uncontrolled lighting applications. The Imperx Cheetah line provides excellent image quality with Imperx proprietary processing. In addition, Imperx puts you in control and gives you full access to raw data without corrections. Using the simple, intuitive Graphical User Interface, you can quickly apply or remove image corrections. Flexibility and image quality make the C4181 suitable for a broad range of diverse and demanding applications. Imperx can help optimize the camera to your exacting requirements.

Specifications

Feature	Description	Feature	Description
Interfaces available	GigE Vision	Strobe Output	2 strobes, programmable position and duration
Resolution	4096 x 4096	Pulse Generator	Yes, programmable
Sensor	Python NOIP1xx016KA, CMOS Color/Mono/ ENIR	Image Enhancement	Two LUTs: 1 LUT pre-programmed with Gamma 0.45
Sensor Format	18.4 mm (H) x 18.4 mm (V) 26.0 mm diagonal 35mm optical format	Data Corrections	Defective/hot pixel correction (static, dynamic) flat field correction, fixed pattern noise correction
Pixel Size	4.5 μm	Lens Mount	F-Mount (default), M42, EF Canon (passive or
NIR Sensitivity	Mono: 850nm: 18%, 950nm: 6%		active)
	ENIR: 850nm: 30%, 950nm: 11%	Supply Voltage Range	12VDC (5V – 33V) 1.5A inrush without enabled
Shutter	Global shutter (GS)		Canon controller
Fixed Pattern Noise	<0.9 LSB		12VDC (6.5V – 33V) 1.5A inrush with enabled Canon controller
Digitization	10 bit	Camera Current	
Frame Rate	6.2 fps (8-bit), 3.3 fps (10-bit)		Typical: 0.52A, Maximum: 0.66A
Pixel Clock	32MHz to 360MHz	Size - Width/Height/Length	72.0mm (W) x 72.0mm (H) x 33.8mm (L) – Applies to all interfaces
Dynamic Range	59 dB	Weight	389q
Bit Depth	8, 10 bit	Vibration, Shock	TBD
Analog Gain Control	1x, 1.26x, 1.87x, 3.17x	Environmental	-40°C to +85°C Operating, -50°C to +90°C
Digital Gain	1x (0dB) to 15.9 (24 dB) with a precision of	Liiviioiiiieitai	Storage
	0.001x. (AGC available)	Humidity	10% to 90% non-condensing
White Balance	Manual, auto, off	MTBF	>323,000 hours @ 40°C (Telcordia SR-332)
Shutter Speed	1 μs/step, 40 μs to 1.0 sec	Military Standard	MIL-STD-810F
Exposure Control	Off, internal, external. (AEC available)	Regulatory	FCC Part 15 Class A, CE, RoHs
Regions of Interest (ROI)	1 ROI	regulatory	1 00 1 dit 10 0id007, 02, 1010
Averaging Decimation	1 x 2, 2 x 1, 2 x 2		
Sub-sampling Decimation	1 x 2, 2 x 1, 2 x 2		
Trigger Inputs	External, pulse generator, software		
Trigger Options	Edge, debounce		
Trigger Modes	Internal, external, software		
External Inputs/Outputs	2 IN (OPTO, LVTTL) / 2 OUT (OPTO, TTL)		

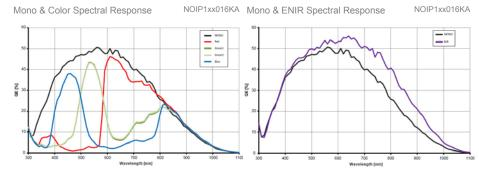


Imperx: C4181 Applications

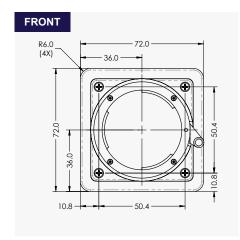
The C4181 incorporates a number of unique features tailored to reduce system complexity, maximize interface bandwidth, and expand the usable operational range.

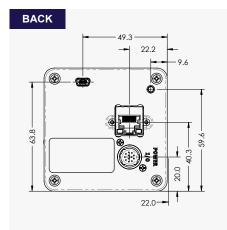
Aerospace • Satellites • Surveillance • Military and Non-Military Ground Vehicles • Ball Grid Array • Printed Circuit Board Inspection ● Motion Analysis ● Broadcast Television ● Telepresence ● Unmanned Aerial Vehicles ● Machine Vision ● Reconnaissance • Aerospace • Intelligent Traffic Systems • Aerial Imaging • Open Road Tolling Systems • Situational Awareness

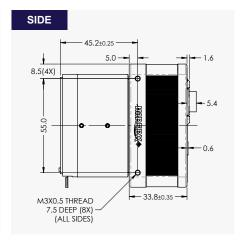
Absolute Quantum Efficiency



Dimensions







Ordering Information

Hirose Connectors Power and I/O Interface

1 9

10

31127

(4) (5) (6)

(8)

2





OUT1 TTL Signal

IN1 OPTO +

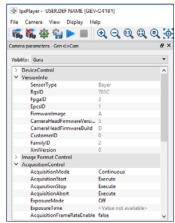
10. IN1 OPTO -

11. IN2 TTL Gnd

12. OUT2 OPTO +

IN2 TTL Signal

GenlCam Compliant Camera Configurator



Industrial Cameras & Imaging Systems

IMPERX 6421 Congress Ave., Boca Raton, FL 33487, USA Tel: +1-561-989-0006. Email: sales@imperx.com

WWW IMPERX COM

12 VDC Return

OUT2 OPTO -

OUT1 TTL Gnd

+12 VDC

Reserved

Reserved

3