# EYP-RWL-1060-00100-0750-SOT01-0000



We focus on power.

page 1 of 4

04.01.2010

Version 0.91

RWF/RWI

### **RIDGE WAVEGUIDE LASER** GaAs Semiconductor Laser Diode



General Product Information		
Product	Application	
1060 nm Fabry-Perot Laser with hermetic TO Housing	Spectroscopy	
Monitor Diode		



	Symbol	Unit	min	typ	max
Storage Temperature	Ts	°C	-20		85
Operational Temperature at Case	T <sub>C</sub>	°C	-20		50
Forward Current	I <sub>F</sub>	mA			180
Reverse Voltage	V <sub>R</sub>	V			0
Output Power	P <sub>opt</sub>	mW			110



Stress in excess of the Absolute Maximum Ratings can cause permanent damage to the device.

### **Recommended Operational Conditions**

	Symbol	Unit	min	typ	max
Operational Temperature at Case	T <sub>c</sub>	°C	15		40
Forward Current	I <sub>F</sub>	mA			160
Output Power	Popt	mW	10		100

### Characteristics at T<sub>LD</sub> = 25 °C at Begin Of Life

Parameter	Symbol	Unit	min	typ	max
Center Wavelength	$\lambda_{c}$	nm	1050	1060	1070
Spectral Width (FWHM)	Δλ	nm			1
Temperature Coefficient of Wavelength	dλ / dT	nm / K		0.3	
Output Power @ I <sub>F</sub> = 160 mA	P <sub>opt</sub>	mW	100		
Slope Efficiency	$\eta_{d}$	W / A	0.6	0.8	
Threshold Current	I <sub>th</sub>	mA			70
Cavity Length	L	μm		750	
Divergence parallel	$\Theta_{  }$	0		10	
Divergence perpendicular	$\Theta_{\perp}$	0		30	

Measurement Conditions / Comments

see imag	es on page 4
total out	put measured with integrating sphere
FWHM	
FWHM	

© All rights reserved by eagleyard Photonics GmbH. This preliminary data sheet will be electronically administered and is subject to change without notice. Uncontrolled copy when printed.

eagleyard Photonics GmbH

Rudower Chaussee 29 12490 Berlin GERMANY fon +49. 30. 6392 4520 fax +49. 30. 6392 4529 info@eagleyard.com www.eagleyard.com GLC

# EYP-RWL-1060-00100-0750-SOT01-0000



We focus on power.

page 2 of 4

04.01.2010

## **RIDGE WAVEGUIDE LASER**

GaAs Semiconductor Laser Diode

°C at E	Begin O	f Life		cont'd
Symbol	Unit	min	typ	max
			TE	
			TEM <sub>00</sub>	
		Sin	gle/Multi M	ode
				Symbol Unit min typ TE

RWE/RWL	BAL	DFB/DBR	TPL/TPA

Version 0.91

Measurement Conditions / Comments
E field parallel to Pin 2 - Pin 3 - plane
Fundamental Mode
depending on operating conditions

### **Monitor Diode**

Parameter	Symbol	Unit	min	typ	max
Monitor Detector Responsivity	I <sub>mon</sub> / P <sub>opt</sub>	µA / mW	0.5		10
Reverse Voltage Monitor Diode	U <sub>R MD</sub>	V	3		5

Measurement Conditions / Comments

 $U_R = 5$  V, target values



# EYP-RWL-1060-00100-0750-SOT01-0000



We focus on power.

page 3 of 4

04.01.2010

Version 0.91

RWF/RWI

## RIDGE WAVEGUIDE LASER

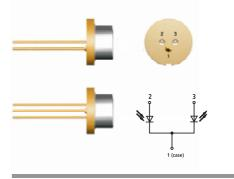
GaAs Semiconductor Laser Diode Fabry-Perot Laser

Symbol	Unit	min	typ	max
d <sub>EP</sub>	mm	2.30	2.45	2.50
R	mm			0.12
I <sub>PIN</sub>	mm		14	
	d <sub>EP</sub> R	d <sub>ep</sub> mm R mm	d <sub>EP</sub> mm 2.30 R mm	d <sub>EP</sub> mm 2.30 2.45 R mm

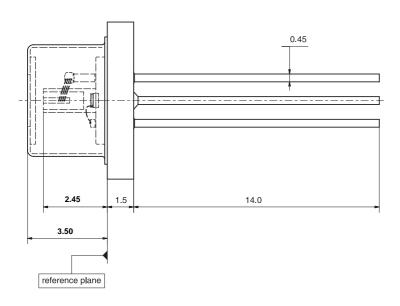
Measurement Conditions / Comments
reference plane: top side of TO header
reference: center of outer diameter of header

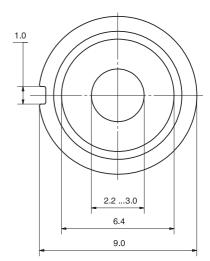
### Package Pinout

Ground	1	
Photo Diode (+)	2	
Laser (+)	3	



### Package Drawings





© All rights reserved by eagleyard Photonics GmbH. This preliminary data sheet will be electronically administered and is subject to change without notice. Uncontrolled copy when printed. eagleyard Photonics GmbH Rudower Chaussee 29 fon +49. 30. 6392 4520 info@eagleyard.com 12490 Berlin GERMANY fax +49. 30. 6392 4529 www.eagleyard.com



# EYP-RWL-1060-00100-0750-SOT01-0000



#### We focus on power.

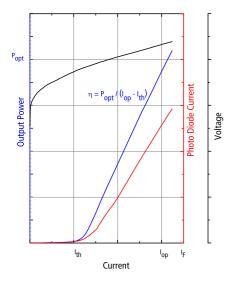
### **RIDGE WAVEGUIDE LASER** GaAs Semiconductor Laser Diode

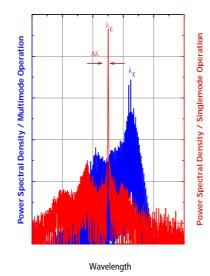


### **Typical Measurement Results**

#### Output Power vs. Current

Spectra at Specified Optical Output Power





Performance figures, data and any illustrative material provided in this specification are typical and must be specifically confirmed in writing by eagleyard Photonics before they become applicable to any particular order or contract. In accordance with the eagleyard Photonics policy of continuous improvement specifications may change without notice.

### Unpacking, Installation and Laser Safety

Unpacking the laser diodes should only be done at electrostatic safe workstations (EPA). Though protection against electro static discharge (ESD) is implemented in the laser package, charges may occur at surfaces. Please store this product in its original package at a dry, clean place until final use. During device installation, ESD protection has to be maintained.

The RWL diode type is known to be sensitive against thermal stress. Operating at moderate temperatures on propper heat sinks will contribute to a long lifetime of the diode.

The laser emission from this diode is close to the invisible infrared region of the electromagnetic spectrum. Avoid direct and/or indirect exposure to the free running beam. Collimating the free running beam with optics as common in optical instruments will increase threat to the human eye.

Each laser diode will come with an individual test protocol verifying the parameters given in this document.



© All rights reserved by eagleyard Photonics GmbH. This preliminary data sheet will be electronically administered and is subject to change without notice. Uncontrolled copy when printed. Rudower Chaussee 29 fon +49. 30. 6392 4520 eagleyard Photonics GmbH info@eagleyard.com

12490 Berlin GERMANY

fax +49. 30. 6392 4529

www.eagleyard.com

