

**OPTICS** 

**Optics** 

# ENABLE EXTREME PERFORMANCE PHOTONICS



### CVD DIAMOND FOR PRODUCTIVITY AND IMPROVED INNOVATION

### DURABLE, CHEMICALLY RESISTANT AND VIRTUALLY WEAR-FREE

The properties of optical CVD diamond, which include durability, chemical resistance and freedom from wear, deliver three transforming benefits:

- Engineers can create applications which have simply not been possible with conventional optical materials
- Existing photonics applications can achieve unprecedented levels of performance
- Combined with new levels of performance the overall cost of ownership can be reduced

## THE PROPERTIES OF MICROWAVE CVD DIAMOND THAT TRANSFORM COMPONENT PERFORMANCE EXTREMELY BROAD TRANSMISSION SPECTRUM FROM 220 nm to >50 $\mu$ m

The widest wavelength transmission spectrum known to material science, from 220 nm to  $>50 \mu$ m. One CVD diamond window can offer transparency normally only possible with a multitude of different windows each spanning a small wavelength range. So with CVD diamond, instead of many different components, only one is required.

#### THE HIGHEST LEVEL OF THERMAL CONDUCTIVITY OF ANY MATERIAL

The thermal conductivity of Element Six CVD diamond optical components, at >2000 W/mK is up to 100x higher than competing optical materials. That means engineers can make use of much higher powered lasers and improve performance with consistent and undistorted beam quality during operation.

#### LOW ABSORPTION

Extremely low absorption over the widest optical window enables CVD diamond optics to be used in a wide range of laser systems. It also allows higher power laser outputs to be transmitted through the window without suffering damage.

#### UNPARALLELED CHEMICAL RESISTANCE

Chemical resistance allows CVD diamond components to operate in highly corrosive and hostile environments. In such applications diamond ATR prisms offer the longest life times with constant performance.

#### ULTIMATE SCRATCH RESISTANCE

Diamond, the hardest material known to science, offers the ultimate in scratch resistance. This means diamond optical components are mechanically robust and offer the longest lifetime under harsh conditions.

#### SIZES AND SHAPES TO SUIT YOUR NEEDS

Element Six optical CVD diamond components are available with optical quality finishes in sizes up to  $\emptyset$  135 mm in diameter and up to 3 mm thickness (polycrystalline optical grades) and as plates of up to 8 x 8 x 2 mm (single crystal CVD diamond). They can also be processed to virtually any shape.

#### LOW BIREFRINGENCE

Element Six offers grades of CVD diamond where the birefringence loss of polarization ( $\Delta n$ ) can be  $\Delta n < 2 \times 10^{-5}$ . This is ideal for applications where polarization is critical, including intra-cavity use.

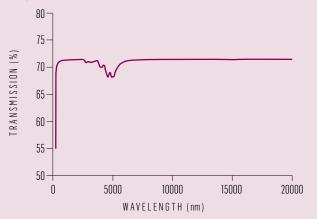
#### TRANSMISSION IN THE X-RAY WAVELENGTHS

Element Six CVD diamond also transmits in the X-ray wavelength range below 0.4 nm (above 3 keV). So CVD diamond can improve X-ray sensitivity and image detail in applications like structure analysis and medical radiology.

#### **BIOLOGICALLY COMPATIBLE**

The biocompatibility of CVD diamond means it can be used directly in invasive surgical applications and as an optical substrate material for bio-analysis.

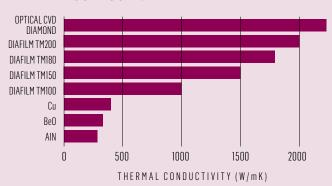
#### WIDE TRANSMISSION SPECTRUM OF OPTICAL GRADE CVD DIAMOND (100 µm THICK UNCOATED)



### EXCITING TECHNICAL APPLICATIONS DRIVING BUSINESS ADVANTAGE

#### **OPTICAL WINDOWS IN HIGH POWER LASERS** MICROWAVE GROWN CVD DIAMOND REDUCES OPERATING COSTS AND INCREASES PRODUCTIVITY

- Element Six CVD diamond windows allow much higher laser power densities than rival materials. That delivers faster cutting and welding resulting in shorter end-production timescales. This makes a major contribution to your competitive advantage.
- High-quality CVD diamond can do this because of its unrivaled thermal conductivity. This prevents thermal lensing and hot spots being created. That yields two significant advantages:
  - Constant beam quality during operation
  - No need for thermal lensing compensation
- CVD diamond windows will last as long as the laser:
  - No replacement is necessary (other windows need to be replaced regularly under high load)
  - Reduces maintenance requirements and machine down time



#### THERMAL CONDUCTIVITY

#### **HIGH POWER RF GENERATORS**

#### OPTICAL MICROWAVE CVD DIAMOND AT THE FRONTIERS OF SCIENCE

- CVD diamond windows are a crucial component in high power Gyrotrons (>2 MW) used to heat the plasma to initiate nuclear fusion
- There are a vast number of applications in the field of high power RF generators
- CVD diamond optical components play an important role in satellites and in the aerospace and defense industries



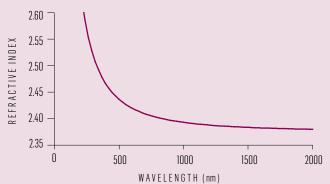
Single crystal CVD diamond prisms for use in spectroscopy applications.

### WINDOWS, PRISMS AND LENSES FOR SPECTROSCOPY

#### ONE DEVICE FOR MULTIPLE TRANSMISSION SPECTRUMS

- The wide transmission spectrum of microwave CVD diamond greatly improves the efficiency of spectroscopy because only one device may be required instead of several optical components, each with a narrow transmission spectrum.
- Operating environments can be extremely hazardous. Here, the properties of chemical resistance, extreme hardness and durability permit CVD diamond spectroscopy instruments to operate where units with conventional windows, lenses and prisms will fail.
- The robustness of CVD diamond components make them ideal for use in handheld spectroscopy devices such as those used in homeland security and forensic science.

#### **REFRACTIVE INDEX OF DIAMOND** (VISIBLE AND NEAR INFRARED)



### PARTNERSHIP IN APPLICATIONS DEVELOPMENT

Our specialized team of application engineers and processing technologists can help you to design the right component for your application. This includes the windows, prisms and lenses, their processing and mounting, as well as partial or anti-reflective coatings. Windows, prisms and lenses can be engineered to any required size up to Ø 135 mm in diameter (Diafilm optical grades) and 8 x 8 x 2 mm (single crystal CVD diamond). Mounts can be of simple flange design or made to customer specifications which facilitate special features such as water or air cooling if required.

#### EXAMPLE APPLICATIONS

APPLICATION	COMPONENT	
High Power CO <sub>2</sub> lasers	Optical windows, lenses and output couplers	
High Power Solid State lasers	Optical windows and lenses	
Spectroscopy (both laboratory and on-line)	Optical windows, prisms and lenses	
Semiconductor processing	Optical windows and beam splitters	
Terahertz and Radar applications	Optical windows	
(Bio)Medical optics	Optical windows, prisms and lenses	
Defence and aerospace (directed energy/imaging)	Thermal mounting and optical windows	

Other cutting edge technical applications for optical CVD diamond include: beam splitters, YAG cooling, particle detection.

#### ADVANTAGES OF CVD DIAMOND

- Extremely broad transmission spectrum from 220 nm up to >50 μm
- Highest thermal conductivity (>2000 W/mK)
- Thicknesses available up to 3 mm
- Low absorption
- Wide range of sizes available
- Single crystal path length >10 mm possible
- Chemically inert and operates in corrosive environments
- Biocompatiblity
- Scratch resistant
- Low birefringence
- Highest Raman gain coefficient

#### MODELING AND ANALYZING PROPOSED SOLUTIONS

Our engineers and technologists use the latest computer modelling systems to analyze every aspect of the thermal and mechanical properties of a proposed application. In this way the ultimate performance of a component can be accurately predicted before prototyping.



Microwave CVD diamond components have a transmission spectrum from 220 nm to  $>50 \mu m$ . They also conduct heat better than any other material.

### CVD DIAMOND OUTPERFORMS SAPPHIRE AND ZINC SELENIDE

PROPERTY	CVD DIAMOND		SAPPHIRE	ZINC SELENIDE
	POLYCRYSTALLINE	SINGLE CRYSTAL		
Hardness (GPa)	81 ± 18 <sup>(1)</sup>	81 ± 18 <sup>(1)</sup>	16 (1)	1.05 <sup>(1)</sup>
Fracture toughness (MPam <sup>0.5</sup> )	5.3 - 7.0 (1)	5.3 - 7.0 <sup>(1)</sup>	2 (1)	0.5(1)
Young's modulus (GPa)	$1000 - 1100^{(1)}$	$1000 - 1100^{(1)}$	344(1)	70.3 ± 2.8 <sup>(1)</sup>
Poisson's ratio	0.1 (1)	0.1 (1)	0.27(1)	0.28(1)
Tensile strength (MPa) [Weibull Modulus] Polycrystalline strength at 0.4 mm thick	Nucleation surface 800 [10] <sup>(4)</sup>	- 2000[2.5] <sup>(9)</sup>	400(7)	50 <sup>(1)</sup>
	Growth surface 400 [15] <sup>(4)</sup>			
Rain impact DTV (m/s) 2 mm drop size	525 <sup>(2)</sup>	-	457-533(2)	137(2)
Sand erosion (mg/kg) at 100 m/s C300/600 sand	2.1 ± 0.6 <sup>(1)</sup>	-	$92 \pm 2^{(1)}$	> 30 000 (1)
Thermal conductivity at 300 K (W/mK)	$1900 - 2200^{(4)}$	$1900 - 2200^{(4)}$	3 4 (1)	16 <sup>(1)</sup> -18 <sup>(3)</sup>
Thermal conductivity at 500 K (W/mK)	1100 <sup>(4)</sup>	1100(4)	6 (3)	-
Thermal expansion coefficient (ppm/K)	1.0 at 300 K <sup>(4)</sup>	1.0 at 300 K <sup>(4)</sup>	5.3(1)	7.1 at 300 K <sup>(1)</sup>
	4.4 at 1000 K <sup>(4)</sup>	4.4 at 1000 K <sup>(4)</sup>		10.9 at 800 K
Thermal shock FOM (×10³ W/m)*	~1000(4)	$\sim 4000^{(4)}$	5.4 (1)	1.1 <sup>(1)</sup>
Refractive index	2.375 (at 10 $\mum)^{(1)}$	2.375 (at 10 µm) <sup>(1)</sup>	1.77 (633 nm) <sup>(1)</sup>	2.4 (10 $\mu$ m) <sup>(1)</sup>
_dn/dT (1/K)	9.6 x 10 <sup>-6(1)</sup>	9.6 x 10 <sup>-6(1)</sup>	12 x 10 <sup>-6(1)</sup>	57 x 10 <sup>-6(1)</sup>
Dielectric constant D (35 GHz)	$5.68 \pm 0.15^{(5)}$	-	$9.4 - 11.6^{(1)}$	8.98(1)
_% increase in D at 773 K	4.3% <sup>(5)</sup>	-	6.5% (5)	-
Loss tangent 145 GHz (10 <sup>-6</sup> )	8 - 20 <sup>(8)</sup>	-	200(8)	-
8-12 μm absorption coefficient (1/cm)	< 0.07(4)	< 0.05 <sup>(9)</sup>	> 1 0 0 0 (1)	0.0005(1)
<u>3-5 μm absorption coefficient (1/cm)</u>	min 0.8 at 3.7 µm <sup>(5)</sup>	min 0.8 at 3.7 $\mu m^{\scriptscriptstyle (5)}$	$0.01 - 0.04^{(1)}$	0.015 <sup>(3)</sup>
1μm absorption coefficient (1/cm)	Typical 0.12 <sup>(9)</sup>	Down to <0.005 <sup>(9)</sup>	-	0.001
Emissivity at 10 μm (1 mm thick)	0.02 at 573 K 0.03 at 773 K <sup>(5)</sup>	0.02 at 573 K 0.03 at 773 K <sup>(5)</sup>	N/A	-
Integrated forward scatter 8–12 μm (%)	0.1 - 0.7% <sup>(5)</sup>	-	N/A	
Integrated forward scatter visible (%)	< 4 % <sup>(5)</sup>	< 0.7% (9)	0.1%(1)	-
Density (×10³ kg/m³)	3.52 <sup>(7)</sup>	3.52(7)	3.98(7)	5.27(7)
Specific heat capacity (J/kgK) 300 K	520 <sup>(1)</sup>	5 2 O <sup>(1)</sup>	7 5 0 <sup>(1)</sup>	3 4 O <sup>(1)</sup>
Transmission 8–200 μm (1 mm thick)	71.4% #(4)	71.4%#(4)	N/A	-
Transmission 633 nm (1 mm thick)	> 6 4 % #(4)	>70%#	84.5% (6)	60.8% (6)

#### REFERENCES

- 1) Daniel C. Harris (1999), "Materials for Infrared Windows and Domes", SPIE, Optical Engineering Press, ISBN 0819434825.
- E.J. Coad and J.E. Field, "The liquid Impact Resistance of CVD Diamond and other Infrared Materials", Proc. SPIE, 3060, 169-180 (1997).
- "Handbook of Infrared Optical Materials", ed. P. Klocek (Optical Engineering:Vol 30) 1991, Marcel Dekker Inc., ISBN 0-8247-8468-5.
- 4) Element Six measurement.
- 5) Daniel C. Harris (1994), "Development of Chemical-Vapour-Deposited Diamond for Infrared Optical Applications. Status Report and Summary of Properties", Report No. NAWCWPNS TP 8210.
- 6) Calculated.
- 7) J.A. Savage (1985), "Infrared Optical Materials and their Antireflection Coatings", Adam Hilger Ltd, ISBN 0-85274-790-X.
- 8) M.Thumm, FZK Report, FZKA 6815, Feb. 2003.

- 9) Dodson JM, Brandon JR, Dhillon HK, Friel I, Geoghegan SL, Mollart TP, et al. Single crystal and polycrystalline CVD diamond for demanding optical applications. In: Tustison RW, editor. 2011 p. 80160L–80160L–11.
- # = Reflection and scattering loss limited
- = Not known
- N/A = Not applicable
- **\*THERMAL SHOCK FIGURE OF MERIT**
- FOM =  $S(1 v) k / \alpha E$
- $\alpha$  = Expansion coefficient
- E = Young's modulus
- v = Poisson's ratio
- S = Strength k = Thermal conductivity

#### **ELEMENT SIX TECHNOLOGIES**

Element Six Technologies is a division of Element Six, the world's market leader in the manufacture and development of synthetic diamond, established in the 1940s.

Today Element Six is a \$500 million company operating production facilities in 7 countries and serving over 5,000 customers worldwide.

Element Six Technologies operates two production and technical facilities around the globe; Santa Clara in California, and Ascot in the United Kingdom. The new Santa Clara facility offers US based customers a stateof-the-art facility for producing CVD diamond solutions for use in a wide array of advanced industry applications including optics, power transmission, sanitization and water treatment, semiconductors and sensors.

In 2013, Element Six opened the world's largest and most sophisticated synthetic diamond supermaterials research and development facility in Oxford, UK.

If you would like to know about Element Six please visit our website at www.e6.com/optical, or contact us at any of the addresses below.

Element Six Technologies US Corporation\* 3901 Burton Drive Santa Clara CA 95054 USA

Tel: +1 408 986 2400 Email: ustechnologies@e6.com

Element Six Technologies Kings Ride Park Ascot Berkshire SL5 8BP UK

Tel: +44 1344 638 200 Email: technologies@e6.com Element Six Technologies De Nieuwe Erven 4 5431 NT Cuijk The Netherlands

Tel: +31 485 395 700 Email: technologies@e6.com

Element Six Ltd 9F PMO Hatchobori 3-22-13 Hatchobori Chuo-ku Tokyo Japan 104-0032

Tel: +81 (3) 3523 9311 Email: technologies@e6.com

\*Registered with the Department of State for handling ITAR sensitive and controlled defense projects