78 mm (3") photomultiplier 9321B series data sheet



The 9321B is a 78mm (3") diameter, compact, end window photomultiplier with blue-green sensitive bialkali photocathode and 10 high gain, high stability, SbCs dynodes of linear focused design for good linearity and timing.

2 applications

scintillation spectroscopy

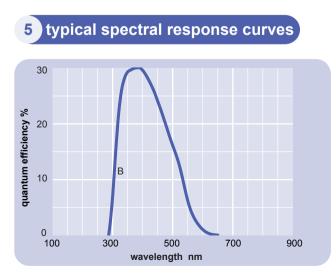


• good pulse height resolution

4 window characteristics

| | | 9321B borosilicate |
|--------------|---|-----------------------|
| | ctral range *(nm) active index (n _d) | 295 - 630 1.49 |
| K Th U | (ppm) (ppb) (ppb) | 300 250 100 |

* wavelength range over which quantum efficiency exceeds 1 % of peak

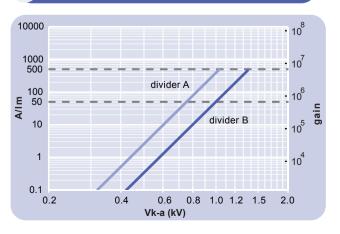


6 characteristics

| photocathode: bialkali active diameter quantum efficiency at peak luminous sensitivity with CB filter with CR filter | mm % μA/Im | 8 | 72 30 75 11.5 1 | |
|--|---|-----|---------------------------------|---|
| dynodes: 10LFSbCs anode sensitivity in divider A: nominal anode sensitivity max. rated anode sensitivity overall V for nominal A/Im overall V for max. rated A/Im gain at nominal A/Im dark current at 20 °C: | A/Im A/Im V V x10 ⁶ | | 50 500 750 1000 0.7 | 1200 |
| dc at nominal A/Im dc at max. rated A/Im dark count rate pulsed linearity (-5% deviation) | nA nA s⁻¹ | | 1 4 500 | 10 |
| divider A divider B pulse height resolution: single electron peak to valley | mA mA ratio | | 25 100 2 | |
| ¹³⁷ Cs with 3" x 3" Nal(TI) rate effect (I _a for ∆g/g=1%): magnetic field sensitivity: the field for which the output decreases by 50% | % μΑ | | 7 20 | |
| most sensitive direction temperature coefficient timing: | T x 10 ⁻⁴ % °C ⁻¹ | | 1.4 ±0.5 | |
| single electron rise time single electron fwhm multi electron rise time multi electron fwhm transit time | ns ns ns ns ns | | 3 5 6 12 42 | |
| weight: hard pin capped maximum ratings: | g g | | 125 155 | |
| anode current cathode current gain sensitivity temperature V (k-a) ⁽¹⁾ V (k-d1) V (d-d) ⁽²⁾ ambient pressure (absolute) | µA nA x 10 ⁶ A/Im °C V V V kPa | -30 | | 100 100 7 500 60 2000 450 300 202 |

⁽¹⁾ subject to not exceeding max. rated sensitivity ⁽²⁾ subject to not exceeding max rated V(k-a)

7 typical voltage gain characteristics





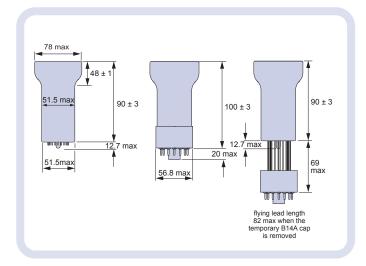
voltage divider distribution

| А | 3R | R | | R | R | R | R | R | Standard |
|---|----|---|--|-------|-------|------|----|----|--------------------------|
| В | 3R | R | | R | 1.25R | 1.5R | 2R | 3R | High Pulsed linearity |

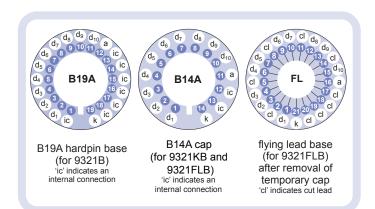
Characteristics contained in this data sheet refer to divider A unless stated otherwise.

9 external dimensions mm

The drawings below show the 9321B in hardpin format, the 9321KB with the B14A cap fitted and the 9321FLB in flying lead format with the temporary B14A cap fitted. The cap is attached as agreed.



base configuration (viewed from below) 10



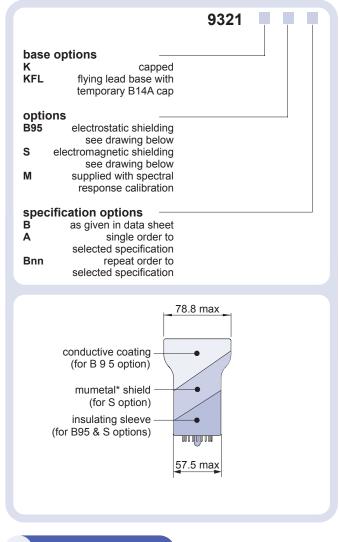
Our range of B14A sockets is available for this series and to suit the B14A cap. This includes versions with or without a mounting flange and with contacts for mounting directly onto printed circuit boards.

45 Riverside Way

Uxbridge UB8 2YF United Kingdom

11 ordering information

The 9321B meets the specification given in this data sheet. You may order variants by adding a suffix to the type number. You may also order options by adding a suffix to the type number. You may order product with specification options by discussing your requirements with us. If your selection option is for a one-off order, then the product will be referred to as 9321A. For a repeat order, ET Enterprises Limited will give the product a two digit suffix after the letter B, for example B21. This identifies your specific requirement.



12 voltage dividers

The standard voltage dividers available for these pmts are tabulated below:

| | KB | | | | | | | | |
|-------|-------|-------|-------|---|-------|-------|------|----|----|
| C648P | C636P | C655P | 3R | R | R | R | R | R | R |
| C648U | C636U | C655U | 3R | R | R | 1.25R | 1.5R | 2R | 3R |
| C648S | C636S | C655S | 150 V | R | R | R | R | R | R |
| C648V | C636V | C655V | 150 V | R | R | 1.25R | 1.5R | 2R | 3R |

R = 330kΩ

an ISO 9001 and ISO 14001 registered company



ET Enterprises Limited ADIT Electron Tubes 300 Crane Street Sweetwater TX 79556 USA tel: (325) 235 1418 tel: +44 (0) 1895 200880 toll free: (800) 399 4557 fax: +44 (0) 1895 270873 fax: (325) 235 2872 e-mail: sales@et-enterprises.com e-mail: sales@electrontubes.com web site: www.et-enterprises.com web site: www.electrontubes.com

The company reserves the right to modify these designs and specifications without notio Developmental devices are intended for evaluation and no obligation is assumed for futur manufacture. While every effort is made to ensure accuracy of published information the company cannot be held responsible for errors or consequences arising therefrom.

© ET Enterprises Ltd, 2016 DS_9321B Issue 1 (22/11/16)