25 mm (1") photomultiplier 9111B series data sheet



1 description

The 9111B is a compact 25 mm (1") diameter, end window photomultiplier with plano-concave window, blue-green sensitive biakali photocathode and 10 high gain, high stability, SbCs dynodes of circular focused design for fast timing. The 9111WB is a variant for applications requiring UV sensitivity.

2 applications

- · wide range of applications
- · X-ray & gamma-ray spectroscopy
- · photon counting of bio- and chemi-luminescent samples
- · high energy physics studies

3 features

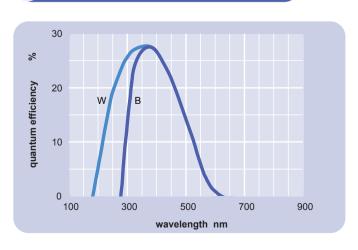
- compact
- · fast time response
- · low operating voltage

4 window characteristics

		UV glass
spectral range*(nm) refractive index (n _d)	280 - 630 1.49	170 - 630 1.48
K (ppm) Th (ppb) U (ppb)	300 250 100	8500 30 30

^{*} wavelength range over which quantum efficiency exceed 1 % of peak

5 typical spectral response curves

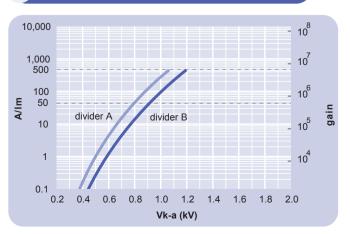


6 characteristics

				max
photocathode: bialkali active diameter quantum efficiency at peak luminous sensitivity with CB filter with CR filter dynodes: 10CFSbCs	mm % µA/lm	7	22 28 70 11 2	
anode sensitivity in divider A: nominal anode sensitivity max. rated anode sensitivity overall V for nominal A/Im overall V for max. rated A/Im gain at nominal A/Im	A/lm A/lm V V x 10 ⁶		50 500 800 1050 0.7	1300
dark current at 20 °C: dc at nominal A/lm dc at max. rated A/lm dark count rate	nA nA s ⁻¹		0.3 3 100	1
afterpulse rate: afterpulse time window pulsed linearity (-5% deviation): divider A	% μs mA	0.1	5	6.4
divider B pulse height resolution: single electron peak to valley	mA ratio		20 1.5	
¹³⁷ Cs with 0.75" x 0.75" NaI(T1) ⁵⁷ Co with 0.75" x 0.75" NaI(T1) rate effect (I _a for ∆ g/g=1%):	% % µA		7.5 11 20	
magnetic field sensitivity: the field for which the output decreases by 50 %	T 10 ⁻⁴		0.5	
most sensitive direction temperature coefficient: timing:	T x 10 ⁻⁴ % °C ⁻¹		2.5 ± 0.5	
single electron rise time single electron fwhm single electron jitter fwhm transit time delay weight: maximum ratings:	ns ns ns ns		1.8 3.1 1.2 15 20	
anode current cathode current gain sensitivity	μΑ nA x 10 ⁶ A/lm			100 20 7.1 500
temperature V (k-a) ⁽¹⁾ V (k-d1) V (d-d) ⁽²⁾ ambient pressure (absolute):	°C V V kPa	-30		60 1900 450 200 202

⁽¹⁾ subject to not exceeding max. rated sensitivity (2) subject to not exceeding max rated V(k-a)

typical voltage gain characteristics



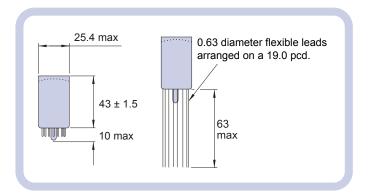
voltage divider distribution

k				
A 3R B 3R	 	 	 	 Standard High Pulsed Linearity

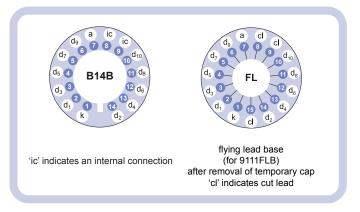
Characteristics contained in this data sheet refer to divider A unless stated otherwise.

external dimensions mm

The drawings below show the 9111B in hardpin format and the 9111FLB in flying lead format.



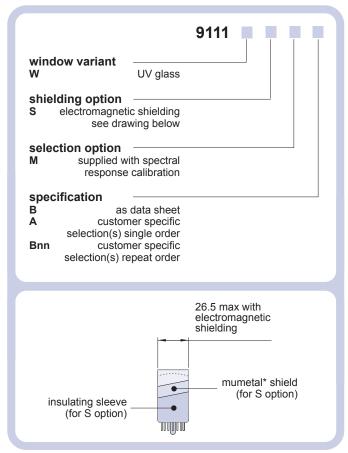
base configurations (viewed from below)



Our range of B14B sockets is available to suit the B14B hardpin base. The socket range includes versions with or without a mounting flange, and with contacts for mounting directly onto printed circuit boards.

ordering information

The 9111B meets the specification given in this data sheet. You may order variants by adding a suffix to the type number. You may also order options by adding a suffix to the type number. You may order product with specification options by discussing your requirements with us. If your selection option is for one-off order, then the product will be referred to as 9111A. For a repeat order, ET Enterprises will give the product a two digit suffix after the letter B, for example B21. This identifies your specific requirement.



^{*}mumetal is a registered trademark of Magnetic Shield Corporation

voltage dividers

The standard voltage dividers available for this pmt are tabulated below:

			d ₁ c			d ₈		
C673A	C651A	3R	R	 R	R	R	R F	₹
C673B	C651B	3R	R	 R	R	R	2R 4I	₹
	C651C	150 V	R	 R	R	R	R F	₹
	C651D	150 V	R	 R	R	R	2R 4	₹

 $R = 330 \text{ k}\Omega$

ET Enterprises Limited

45 Riverside Way Uxbridge UB8 2YF United Kingdom tel: +44 (0) 1895 200880 fax: +44 (0) 1895 270873 e-mail: sales@et-enterprises.com e-mail: sales@electrontubes.com web site: www.et-enterprises.com web site: www.electrontubes.com

ADIT Electron Tubes

300 Crane Street Sweetwater TX 79556 USA tel: (325) 235 1418 toll free: (800) 399 4557 fax: (325) 235 2872

an ISO 9001 and ISO 14001 registered company

The company reserves the right to modify these designs and specifications without notice. Developmental devices are intended for evaluation and no obligation is assumed for future manufacture. While every effort is made to ensure accuracy of published information the company cannot be held responsible for errors or consequences arising therefrom.

