
Featured Product - LSP-LRS-0310F





Light-Weight
Only Weighs ≈ 33g

Small Size
48*21*31 mm

High Precision
Accuracy ± 1m



905nm Rangefinder Module 1 - 1.2 km
1535nm Rangefinder Module 3 - 12km
1570nm Rangefinder Module 20-40km
1064nm Rangefinder Module 40-70km

 $\mathbf{m}\mathbf{l}\mathbf{m}$



Adapted for small devices

Ranging Module

The module integrates an advanced laser, high-end transmitting and receiving optics, and a sophisticated control circuit. These components work together to provide a visible range of up to 3km under ideal conditions.



UAVs Distance Sensor

LSP-LRS-0310F ranging modules excel in UAV ranging, offering precision in a compact package. They're lightweight, space-efficient, and ideal for ensuring UAVs navigate, avoid obstacles, and maintain safe distances, enhancing flight safety and performance.



Scope Aiming and Targeting

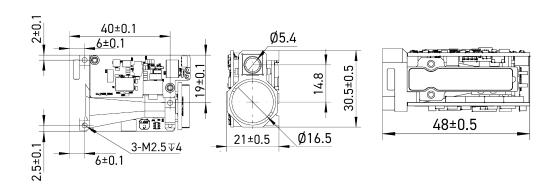
A mini-sized ranging module offers superior portability and versatility, making it ideal for handheld device.

Technical Datasheet



LSP-LRS-0310F

Wavelength	1535+5	nm
Operating range	3,000m@objective: 2.3*4.6m;	m
Laser divergence angle	<0.6	mrad
Continuous ranging frequency	1-10(Adjustable)	Hz
Ranging accuracy	1	m
Minimum range	<20	m
Range resolution	≤30(Multi-target)	m
Voltage supply	DC6~36	V
Weight	≤35	g
Power consumption	"Average ≤1W(@1Hz); Peak ≤5W"	W
Dimension	≤48*21*31	mm
Working temperature	-40~+65	°C
Communication interface	TTL	





1535nm LRF Module Technical Datasheet



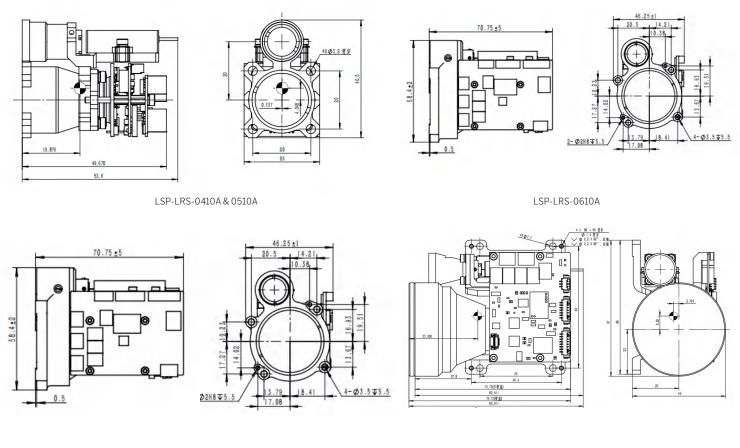
① Target Object: 2.3*2.3m @ Diffuse Reflectance ≥ 30%, Humidity ≤80%

Note:

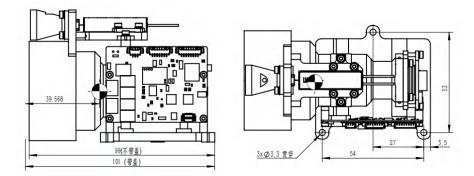
- 1. The laser emitted by this ranging module is 1535nm, which is safe for the human eye; however, it is recommended not to stare directly at the laser.
- 2. When adjusting the parallelism of the three optical axes, be sure to cover the receiving lens to avoid permanent damage to the detector due to strong backscattering.
- 3. This ranging module is not airtight; please ensure that the relative humidity in the usage environment is below 80% and maintain a clean and hygienic environment to prevent damage to the laser.
- 4. The measurement range of the ranging module is related to atmospheric visibility and the nature of the target. Ranging may be reduced in conditions such as fog, rain, and sandstorms. Targets like green clusters of leaves, white walls, and exposed limestone with good reflectivity can increase the measurement range. Additionally, an increased angle between the target and the laser beam can reduce the measurement range.
- 5. It is strictly prohibited to emit laser beams towards highly reflective targets such as glass or white walls within 20 meters to avoid excessive backscattering that could damage the APD detector.
- 6. Do not plug or unplug cables while the power is on.
- 7. Ensure that the polarity of the power supply is correctly connected; otherwise, it may result in permanent damage to the equipment.

② Laser divergence angle, Voltage supply and Interface are customizable.

1535nm LRF Module Dimension Graph







LSP-LRS-1210A



¥78M
Register Capital CNY

6+ Ph.D. **80%**Proportion of Talents

150+

Patents



Located in Suzhou Industrial Park, LumiSpot Technology Group is a leader in laser technology with a strong foundation, having a registered capital of CNY 78.55 million and a large office and production area of about 14,000 square meters. We have expanded our reach with subsidiaries in Beijing (Lumimetric), Wuxi, and Taizhou.

Our expertise lies in laser information technology, offering a wide range of products including laser diode, fiber lasers, solid-state lasers, ranging modules, and various vision inspection systems. Recognized for our innovation, we've been named a High Power Laser Engineering Center and have received numerous awards and national research funding.

Contact

Email: sales@lumispot.cn
Website: www.lumispot-tech.com

2010

2011

2012

2013

2014

2015

2016

2017

2018

2019

2020

2021

2022

2023

2024

D LSP 亮点光电







